STATE OF NEW HAMPSHIRE



DEPARTMENT OF ENVIRONMENTAL SERVICES

29 Hazen Drive Concord, N.H. 03301

PUBLIC UTILITIES COMMISSION

21 S. Fruit St., Suite 10 Concord, N.H. 03301

October 1, 2021

Legislative Oversight Committee to Monitor the Transformation of Delivery of Electric Services and the Air Pollution Advisory Committee Legislative Office Building, Room 304 Concord, New Hampshire 03301

Re: RSA 125-O:21 Regional Greenhouse Gas Initiative Annual Report Required of the Department of Environmental Services (Department) and the Public Utilities Commission (Commission)

Dear Committee Members:

New Hampshire Revised Statutes Annotated Chapter 125-O, sections 20-29, establishes the state's Carbon Dioxide Emissions Budget Trading Program as part of the Regional Greenhouse Gas Initiative (RGGI). RGGI is a cooperative effort by eleven Northeast and Mid-Atlantic States (Connecticut, Delaware, Maine, Maryland, Massachusetts, New Hampshire, New Jersey, New York, Rhode Island, Vermont, and Virginia) to reduce greenhouse gas emissions from the electric power generation sector.¹

The statute requires an annual report on the program:

125-0:21 Carbon Dioxide Emissions Budget Trading Program. -

VI. The department and the commission shall report on an annual basis to the air pollution advisory committee under RSA 125-J:11 and the legislative oversight committee on electric utility restructuring under RSA 374-F:5, on the status of the implementation of RGGI in New Hampshire, with emphasis on the prices and availability of RGGI allowances to affected CO₂ sources

¹ For more information on RGGI, please refer to the RGGI, Inc. website. See www.rggi.org.

and the trends in electric rates for New Hampshire businesses and ratepayers. The report shall include but not be limited to:

- a) The number of allowances sold in the RGGI program and the type of entities purchasing allowances;
- b) The number of unsold allowances in the RGGI program;
- c) The available price data of allowances from the regional auction and secondary markets;
- d) Market monitoring reports;
- e) The CO₂ emissions by affected source, state, and RGGI region;
- f) The spending of revenues from auction allowances by each RGGI state;
- g) [Repealed]; and,
- h) The status of any proposed or adopted federal CO₂ cap and trade program, the impact on New Hampshire's RGGI program, and recommendations for any proposed legislation necessary to accommodate the federal program.

Overview

Prior to 2013, auction revenues from RGGI allowances were primarily directed to energy efficiency measures intended to reduce regional electricity demand and CO₂ emissions. House Bill 1490 (Ch. 281, Laws of 2012; effective January 1, 2013) amended RSA 125-O:23 by replacing the greenhouse gas emission reduction fund with the energy efficiency fund, lowering the rebate threshold for auction proceeds to \$1, and allocating the remaining proceeds received by the state from the sale of allowances to energy efficiency programs administered by the state's electric distribution utilities.

Quarterly RGGI auctions have been conducted for more than thirteen years. These auctions have run smoothly and an independent market monitor has concluded that these auctions have been efficient and have resulted in competitive outcomes. The state has received \$197 million to date in allowance auction revenues for energy efficiency investments and ratepayer rebates. Total revenues collected for consumer benefit in the eleven RGGI states have totaled over \$4.35 billion to date.

RGGI Model Rule & Legislation

The 2012 RGGI Program Review recommended changes to the RGGI Model Rule. Subsequently, amendments to RSA 125-O, effective January 1, 2014, were enacted to implement the amended RGGI Model Rule. Similarly, in the 2019 legislative session, further amendments were enacted to implement most of the recommended 2016 RGGI Program Review Model Rule changes. There were two Model Rule changes, namely the 2021 budget step down and the Emissions Containment Reserve (ECR), which New Hampshire did not implement. Additional changes could be considered during the 2021 RGGI Program Review.

With respect to additional states participating in the program, New Jersey began participating in the program on January 1, 2020. Virginia began participating in the program on January 1, 2021. Pennsylvania has announced its intention to participate in the program beginning January 1, 2022. North Carolina is also considering participation.

Trends in Electric Rates

With respect to New Hampshire, in 2020, RGGI allowance proceeds amounted to \$18.8 million, of which approximately \$15.9 million² was refunded to customers.³ Therefore, the net compliance cost, excluding the amount refunded to customers, was \$2.9 million.⁴

When divided by New Hampshire's 2020 actual kWh sales usage of approximately 10.7 billion kilowatt-hours (kWh), the net rate impact is \$0.00027 per kWh,⁵ which, in turn, translates to \$0.18 per month for a typical residential customer.⁶ The average cost associated with the CO₂ emissions cap accounted for 0.1 percent of an average residential customer bill.⁷

Figure 1 shows the monthly average regional wholesale price for electricity relative to the monthly average natural gas price. Regional average wholesale electricity prices serve as a reasonable proxy for New Hampshire zonal prices. This figure illustrates that wholesale electricity prices in New Hampshire and the region are a function of natural gas prices. 9

Figure 1: Regional Average Wholesale Electricity Prices (Real-time Average Hub LMP) Compared to Regional Natural Gas Prices (Henry Hub Monthly Averages), January 2013 to August 2021.

³ See Commission Order No. <u>25,664</u>, May 9, 2014 (Docket No. DE 14-048), which provides guidance defining how refunds are distributed to customers.

² Auctions 47, 48, 49, and 50.

⁴ Note: \$18.8 million - \$15.9 million = \$2.9 million net compliance cost

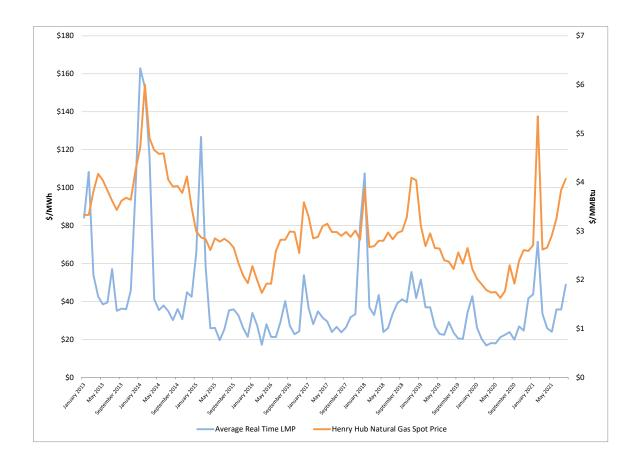
⁵ Note: \$2.9 million divided by 10.7 billion kWh = \$0.00027 per kWh net rate impact (0.027 cents/kWh)

⁶ Based on 650 kWh per month (i.e., 650 kWh x 0.00027 = 0.18).

⁷ Based on \$0.18 per month divided by an average monthly electric bill for an Eversource residential customer of approximately \$127 (see Figure 3) equals 0.1 percent.

⁸ Consistent with prior reports, electricity prices reflect the regional monthly average locational marginal price (excluding capacity and ancillary service charges, as well as distribution and transmissions charges).

⁹ Information to prepare this figure was obtained from U.S. Energy Information Administration and ISO New England. *See*: https://www.iso-ne.com/isoexpress/web/reports/pricing/-/tree/zone-info.



-Unitil

\$70 \$65 \$60 \$55 \$50 \$45

Figure 2 provides monthly residential bill comparisons for New Hampshire's four electric utilities for the years 2010 through 2021 based on a typical residential bill. The bill comparison is based on a "snapshot" using the rates in effect as of a specific month.¹⁰

\$140 \$135 \$130 \$125 \$1120 \$115 \$110 \$100 \$105 \$100 \$90 \$80 \$80 \$80 \$80 \$75 \$75

Figure 2: New Hampshire Residential Monthly Bill Comparison from 2010 to 2021 (Assuming 650 kWh per month) ¹¹

→ Liberty (Granite State Electric)

A residential customer bill is comprised of various components, including: a monthly customer charge; volumetric energy, stranded cost, system benefits charge (SBC), distribution, transmission and other charges. As shown in Figure 2, the typical residential customer electricity bill has generally increased over the past 10 years. This trend is primarily due to increased transmission and distribution charges.

Nov. 2010 Aug. 2011 Oct. 2012 Oct. 2013 Oct. 2014 Oct. 2015 Oct. 2016 Oct. 2017 Oct. 2018 Oct. 2019 Oct. 2020 Aug. 2021

--NHEC

→ Eversource

A typical residential bill for a customer using 650 kWh per month in New Hampshire is in the range of \$113 to \$137 per month, depending on the utility. Figure 3 on the next page provides a chart showing the breakdown, by component, of a typical monthly residential bill as of August 1, 2021 for each of New Hampshire's four electric utilities.

 10 Figure 2 is derived from individual utility residential tariffs as posted to the Commission website and in applicable dockets. See https://www.puc.nh.gov/Regulatory/companies-regulated-tariffs.htm#elec

^{*} Granite State Electric Company, formerly owned by National Grid, was acquired by Liberty Utilities effective July 3, 2012

¹¹ Historically, the average monthly kWh used by New Hampshire households was about 500 kWh. Since 2015, the household average monthly kWh is estimated at 650 kWh, and this estimate is reflected in Figure 2 starting in 2015 and in Figure 3.

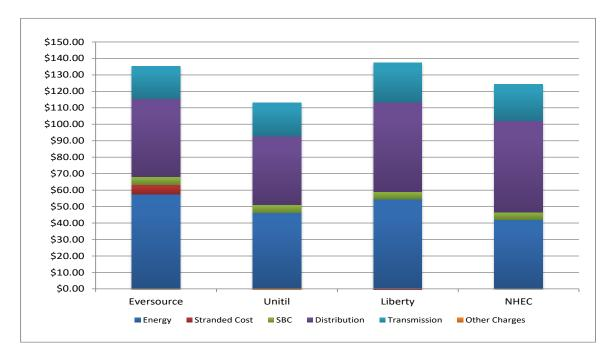


Figure 3: Illustrative 650 kWh/Month Residential Bill (in effect August 1, 2021)

The largest portion of electricity costs is the energy component. Customers who choose to receive that service (electricity) from their electric distribution utility, receive what is known as Default Service. Default Service rates are a good indicator of market conditions, especially the rates of Eversource, Unitil, and Liberty Utilities as these utilities procure energy supply every six months through a competitively bid solicitation process.

Figure 4 provides a comparison of the Default Service rates for New Hampshire's four electric utilities for the years 2011 through 2021.

Figure 4: New Hampshire Default/Energy Service Rates (All Utilities) $(2011 - 2021)^{12}$

Figures 5 through 8 to follow provide the Default Service rates and trend line individually for each of New Hampshire's four electric utilities for the years 2011 through 2021.

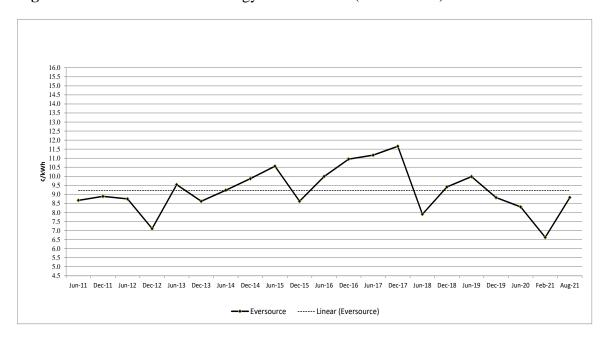


Figure 5: Eversource Default/Energy Service Rates (2011 – 2021)

¹² Eversource and Liberty reflect default energy service rates for February 2021 and August 2021. NH Electric Cooperative and Unitil default energy service rates are for December/February and for June/August.

Figure 6: Liberty Utilities Default/Energy Service Rates (2011 – 2021)

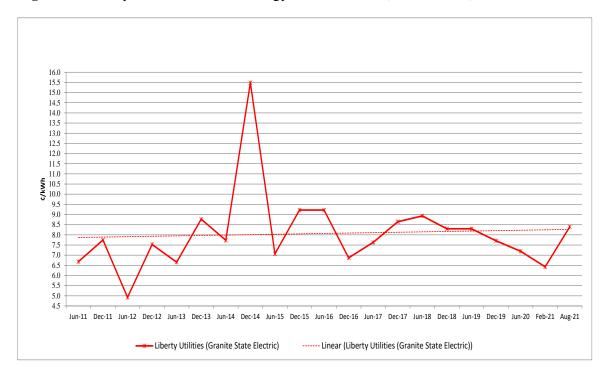


Figure 7: New Hampshire Electric Cooperative Default/Energy Service Rates (2011 – 2021)

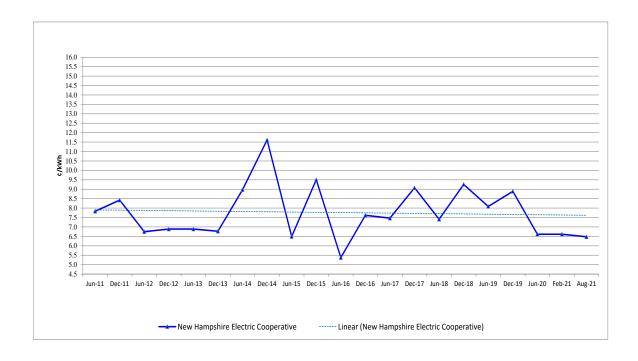
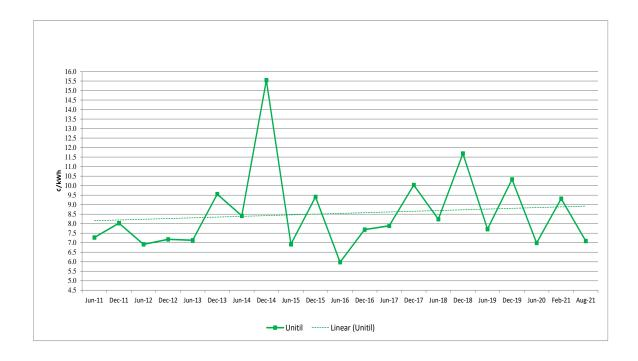


Figure 8: Unitil Default/Energy Service Rates (2011 – 2020)



Allowance Auctions and Sales Information

New Hampshire's 2021 CO₂ base budget is 3,960,999 tons (or allowances) per year. The base budget will be lowered by 118,725 tons each year thereafter through 2030 as required by RSA 125-O:21, II.

During the first five years (2009 – 2013) of the program, a bank of privately held unused allowances accumulated. This bank will be gradually reduced by the application of adjustments to the base budget. The adjusted 2021 New Hampshire budget is 3,329,637 allowances. A similar budget adjustment will be applied through 2025 to account for the bank of unused allowances.

New Hampshire has participated in fifty-two RGGI auctions to date. State-specific auction results are presented in Table 1.

In total, RGGI-states have sold 1,159,279,246 CO₂ allowances; another 156,405,811 allowances that were offered for sale went unsold. An additional 5 million and 10 million Cost Containment Reserve allowances were sold in March 2014 and

Table 1: NH Auction Sales and Revenues to Date							
Auction (Vintage)	Date	Allowances	Price	Revenue			
1-14 (2009- 2011)	9/25/08 - 12/7/11	14,479,101	\$3.51 to \$1.86	\$34,720,252			
15-26 (2012- 2014)	3/14/12 – 12/3/14	14,530,449	\$1.93 to \$5.21	\$41,615,139			
27-38 (2015- 2017)	3/11/15 – 12/6/17	10,640,467	\$2.53 to \$7.50	\$50,554,722			
39-49 (2018- 2020)	3/14/18 - 9/2/20	8,420,902	\$3.79 to \$6.82	\$43,898,367			
50-2020	12/2/20	713,941	\$7.41	\$5,290,303			
51-2021	3/3/21	898,009	\$7.60	\$6,824,868			
52-2021	6/2/21	811,253	\$7.97	\$6,465,686			
53-2021	9/8/21	811,253	\$9.30	\$7,544,653			
Total				\$196,913,990			

September 2015 respectively. To date, 73 percent of the allowances have been purchased by compliance entities and their affiliates.

Market Monitoring Reports

A market monitor evaluates each RGGI auction. To date the Market Monitor has identified no significant issues associated with the auctions. The Market Monitor Report for Auction 53 was prepared for the RGGI states by Potomac Economics. It states:

In summary, the results of our monitoring of RGGI Auction 53 raise no material concerns regarding the auction process, barriers to participation in the auction, or the competitiveness of the auction results.

CO₂ Emissions Trends

Table 2 provides emission rates from New Hampshire sources from 2008 to 2020 in million tons of CO₂.

Table 2: 2008 – 2020 emissions from New Hampshire sources in million tons of CO₂

	2008	2009	2010	2011	2012	2013	2014	2015	2016	2017	2018	2019	2020
Merrimack, Schiller 4 & 6, Newington	4.03	3.43*	3.61*	2.66*	1.59*	1.83*	1.58*	1.22	0.40 + 0.10 + 0.05 0.55	0.28 + 0.09 + 0.04 0.41	0.72 + 0.15 + 0.12 0.99	0.36 + 0.08 + <u>0.007</u> 0.45	0.145 + 0.007 + <u>0.015</u> 0.167
Granite Ridge	1.97	1.71	1.45	1.69	2.10	1.51	1.53	1.99	1.44	1.18	0.93	1.28	1.34
Essential Power Newington	1.09	0.63	0.84	1.18	0.94	0.32	0.45	0.61	0.57	0.39	0.37	0.23	0.214
Total	7.10	5.77	5.90	5.53	4.64	3.65	3.57	3.82	2.55	1.98	2.3	1.96	1.72
* For 2009 th	rough 2	014, PSN	VH receiv	red:	l		l						
• 2,50 • 2,50 • 1,50 • 1,50	0,000 20 0,000 20 0,000 20 0,000 20	010 allov 011 allov 012 allov 013 allov	vances (evances (Covances	CPA bonu CPA bonu CPA bonu CPA bonu	s) s) s) s)	Clean Pov	ver Act ((CPA) bo	onus)				

Emissions from the RGGI region for 2020 in tons of CO₂ are provided in Table 3.

Table 3: 2020 emissions from the RGGI region in tons of CO₂

State	CO ₂ Emissions	State	CO ₂ Emissions	State	CO ₂ Emissions
CT	9,432,967	DE	2,018,528	MA	6,109,756
MD	10,160,365	ME	867,339	NH	1,722,230
NY	26,217,597	RI	3,580,279	VT	1,085
NJ	13,548,775			Total	73,658,921
				Budget	96,354,847

Use of Auction Revenue by Each RGGI State

The Regional Investment Report of RGGI CO₂ Allowance Proceeds, 2019,¹³ provides an overview of each participating state's activities. The report highlights that RGGI auction proceeds in 2019 are estimated to return \$1.3 billion in lifetime energy bill savings to over 260,000 households and 1,400 businesses which participated in programs funded by RGGI investments, and to more than 130,000 households and businesses which received direct bill assistance.

¹³ See https://www.rggi.org/investments/proceeds-investments

The report also notes that RGGI related investments in energy efficiency alone are projected to offset the need for approximately 2.1 million megawatt hours (MWh) of electricity generation, save more than 18.7 million British Thermal Units (MMBtu) of fossil fuels, and avoid the release of approximately 1.5 million short tons of carbon dioxide pollution into the atmosphere over their lifetime. These benefits are limited to the direct benefits arising from specific 2019 projects, and do not include larger macroeconomic effects that may occur as a result of the RGGI cap and market signal.

Use of RGGI Proceeds in New Hampshire

House Bill 1434 (Ch. 182, Laws of 2008; effective June 11, 2008) created the state's Greenhouse Gas Emissions Reduction Fund (GHGERF), which was funded with the proceeds from quarterly auctions of the State's CO₂ budget allowances and administered by the Commission. The GHGERF supported a competitive grant program in 2009 and 2010, awarding \$31 million for 36 energy efficiency projects/programs.¹⁴

Two of these competitive grant programs established revolving loan funds (RLF) for businesses and municipalities undertaking energy efficiency projects which continue to operate:

- 1. New Hampshire Business Finance Authority \$2 million RLF directed towards businesses; and
- 2. New Hampshire Community Development Finance Authority \$1.5 million RLF directed towards municipalities.

In 2012, HB 1490 enacted a provision which replaced the GHGERF with the Energy Efficiency Fund (EEF). The bill also placed a cap of \$1 for each RGGI CO₂ allowance sale, and directed that any proceeds above the cap be rebated to electric ratepayers in the form of bill assistance. The amendment further directed the Commission to allocate remaining RGGI revenues to the energy efficiency programs administered by the State's electric distribution utilities, beginning in 2013.

In 2013, SB 123 required the Commission to allocate 15 percent of these funds to the low-income weatherization program, and directed the electric utilities to set aside up to \$2 million of the remaining RGGI funds for municipal and local government energy efficiency projects.

SB 268, enacted in June 2014, directed that any RGGI proceeds remaining after the bill-assistance rebates to ratepayers, the set-asides for the low-income core efficiency program, and the set-aside for municipal and local government energy efficiency projects be allocated "to all-fuels, comprehensive energy efficiency programs administered by qualified parties which may include electric distribution companies as selected though a competitive bid process." The legislation directed the Commission to conduct a competitive bid process and the Commission issued Request for Proposal (RFP) for this purpose.

¹⁴ Grant award details available at: http://www.puc.nh.gov/Sustainable%20Energy/GHGERF.htm.

The Commission completed the selection process and awarded a three-year contract to Eversource on behalf of the four New Hampshire electric utilities including Eversource, Liberty Utilities, the New Hampshire Electric Cooperative and Unitil Energy Systems, to administer the all-fuels comprehensive energy efficiency programs through December 31, 2018.

On July 20, 2018, the Commission issued an RFP seeking a qualified firm to provide a comprehensive energy efficiency program for residential non-low-income customers for a 3-year period starting in 2019. The Commission completed the selection process and awarded a three-year contract to Eversource on behalf of the four New Hampshire electric utilities to administer the all-fuels comprehensive energy efficiency programs through December 31, 2021.

Proposed Federal Program Impacts and Other Program Changes

New Hampshire and the RGGI States continue to work together to demonstrate that RGGI, a market-based program with greater flexibility for sources, is a working model for national legislation.

Other non-RGGI states (Virginia and Pennsylvania) are implementing or will soon implement RGGI, or RGGI-like programs. Thus, the geographical area for RGGI will be expanded, consistent with the original intent of RGGI.

Recent program revisions will lower the regional cap in 2021 to 75,147,784 tons, which will decline by 2.275 million tons per year through 2030. The states proposed implementing the annual cap decline collectively, but the 2021 cap includes an additional 752,431 tons of reductions that only seven states will implement (Maine and New Hampshire are excluded). There will also be additional adjustments to account for the full bank of excess allowances at the end of 2020. Also, seven states (Maine and New Hampshire are excluded) will implement an Emissions Containment Reserve. Ten percent of the allowances in states' budgets will be withheld from auctions to secure additional emissions reductions, if prices fall below \$6.00 in 2021 (rising by 7 percent annually thereafter). All states will continue to implement the Cost Containment Reserve (CCR), but the size will be lowered from 10 million to 10 percent of the cap, and the CCR trigger will be \$13.00 in 2021 and rise by 7 percent annually.

Because New Hampshire is part of a regional electric market, we are directly affected by the decisions made by other states. If New Hampshire alone were to discontinue its participation in RGGI, it would still incur costs associated with the program without receiving any benefit.

It is important to understand that it was only after significant study and debate that New Hampshire opted into RGGI as a "no regrets" policy that directly benefits the state both economically and from an energy independence perspective. These conclusions remain fundamentally sound today.

While both the DES and the PUC participated in the development of RGGI, we did not endorse enactment of a New Hampshire statute until we were certain that the program would meet our state's needs and would not impose economic hardship on New Hampshire's citizens and ratepayers.

Initially, New Hampshire was one of the last states to become a participant in RGGI, and we did so only after a University of New Hampshire economic study confirmed that New Hampshire would be better off participating in RGGI than not, and that RGGI would have a net *positive* impact on New Hampshire's economy as well as help to stabilize and, over the longer term, reduce the state's electricity costs. Even then, New Hampshire's enabling legislation includes several safeguards to additionally protect the state from potential unintended consequences of any significant market volatility.

If you have any questions or need further information, please contact: Michael Fitzgerald, Assistant Director, DES, Air Resources Division (271-6390, michael.fitzgerald@des.nh.gov), Joe Fontaine, Trading Programs Manager, DES, Air Resources Division (271-6794, joseph.fontaine@des.nh.gov), or Dianne Martin, Chairwoman, Public Utilities Commission (271-2431, Dianne.Martin@puc.nh.gov).

Sincerely,

Craig A. Wright

Director, Air Resources Division, DES

Cray a. Wright

Dianne Martin

Commissioner, Public Utilities Commission